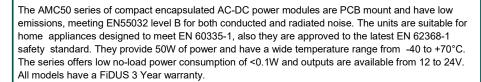
AMC50 Series



50 Watts

- 90-305VAC Input, 47-440Hz
- IEC 62368-1 ITE approval & designed to meet IEC 60335-1 Home Appliance
- Encapsulated PCB mount
- -40 to +70°C Operation
- EN55032 Level B conducted & radiated
- 3 Year warranty









Dimensions

2.92 x 1.85 x 0.9" (74.2 x 47 x 23.1mm)

Models & Ratings

Model Number	Output Power	Output voltage	Output Current	Efficiency	Capacitive Load	Ripple / Noise ⁽¹⁾
AMC5012	50W	12V	4.16A	89%	3500uF	<120mV
AMC5015	50W	15V	3.33A	88%	3000uF	<150mV
AMC5024	50W	24V	2.08A	88%	2200uF	<240mV

Notes -

1. Ripple and noise measured with 20MHz bandwidth and with 0.1uF and 47uF parallel capacitors

Key specifications

Parameter	Minimum	Typical	Maximum	Units	Notes & Conditions		
AC Input range	90		305	VAC	Derate at 100VAC to 80% at 90VAC		
Operating temperature	-40		70	°C	Derate linearly from 100% power at 50°C to 50% power at 70°C. 80% power max at -40°C, full power from –30°C. See derating curve		
Efficiency	88		89	%	See model table above. At 230VAC full load		
Dimensions	2.92 x 1.85 x 0.9"	2.92 x 1.85 x 0.9" (74.2 x 47 x 23.1mm)					
EMC	EN55032 Level B radiated.	EN55032 Level B Conducted and Radiated. EN61000-3 and EN61000-4, harmonics, flicker, Surge, EFT, ESD, conducted and radiated.					
Safety	UL / IEC / EN 6230	UL / IEC / EN 62368-1. Designed to meet IEC / EN 60335-1 CE					

Input

Parameter	Minimum	Typical	Maximum	Units	Notes & Conditions
Innut voltage	90		305	VAC	Derate at 100VAC to 80% at 90VAC
Input voltage	120		430	VDC	DC fuse required
Input frequency	47		440	Hz	
Power factor					EN61000-3-2 class A compliant
Input current	600		1000	mA rms	1000mA 115VAC and 600mA at 230VAC
Inrush current	45		90	Α	45A at 115 and 90A at 230VAC. Cold start at 25°C
No load input power			0.1	W	
Earth leakage current					Class II construction, no earth

AMC50 Series



	_		4			4
		u	T I	n	П	٠
- ^	u	u	ч	ν	u	u

- and - and					
Parameter	Minimum	Typical	Maximum	Units	Notes & Conditions
Output voltage	12		24	VDC	See Model & Ratings table
Set point accuracy			±2	%	
Line regulation		±2		%	Low line to High line.
Load regulation		±2.5		%	0 to 100% load.
Minimum load	0			%	
Ripple & Noise	120	150	240	mV pk-pk	See model table. Noise and ripple measured with 0.1uF ceramic and 47uF electrolytic. 20 MHz bandwidth.
Hold up time		30		mS	At 230VAC. Full load
Overload protection					Trip & restart. Automatic recovery
Short circuit protection					Trip & restart. Automatic recovery
Overvoltage protection					Latch reset

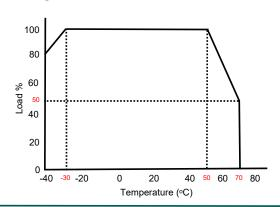
General

Parameter	Minimum	Typical	Maximum	Units	Notes & Conditions
Efficiency	88		89	%	See models & Ratings table. At 230VAC full load
Isolation	4000			VAC	Input to output
Power density			10.29	W/In ³	
MTBF		>400		KHrs	As per MIL-HDBK-217F, 25°C GB
Weight		158		g	

Environmental

Parameter	Minimum	Typical	Maximum	Units	Notes & Conditions
Operating temperature	-40		70	°C	Derate linearly from 100% power at 50°C to 50% power at 70°C. 80% power max at -40°C, full power from -30°C. See derating curve
Storage temperature	-40		85	°C	
Cooling					Convection cooled
Temperature coefficient			±0.05	%/°C	
Humidity			95	% RH	

Derating curve -



AMC50 Series



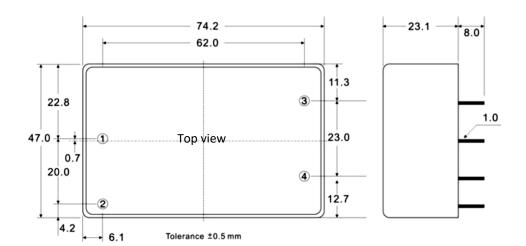
EMC: Emissions

	Standard	Test level	Criteria	Notes & Conditions
Conducted	EN55032	В		
Radiated	EN55032	В		
Harmonic current	EN61000-3-2	Class A		
Voltage flicker	EN61000-3-3			

Safety Approvals

	Safety standard	Notes & Conditions
UL	UL 62368-1	
СВ	IEC 62368-1, Designed to meet IEC 60335-1	
TUV	EN 62368-1, Designed to meet EN 60335-1	
CE		2014/35/EU Low voltage directive
Equipment protection class		Class II

Mechanical Details



Pin Connections				
Pin	Function			
1	AC IN (N)			
2	AC IN (L)			
3	-DC OUT			
4	+DC OUT			

Dimension notes -

1. All dimensions shown in millimetres